

FLEX STRIP BESTVALUE- II





IRIS 2002,S.A. C/San Agustin, 17 28014 Madrid SPAIN T. +34 91 429 42 99 F.+34 91 369 05 93 www.irisled.com

Version 11.0



Features and Benefits



Flex Strip uses multiple-chip LED technology to create a superior linear strip light source. Flex Strip produces a very high light output, and it's also very efficient, compared with conventional LED strip lighting. Meanwhile it maintains the excellent and uniform effects thanks to the intelligent electrical design and LED wide angle.


Technical Parameters

Super bright SMD 5050 as lighting resources High iLlumination output value The light is strong but without hot spots or uneven spots. No "light dots" Long operating life: 50,000 hrs Complete system: Fixing brackets, cable, end-caps are provided Impressive flexibility and low weight Resistant to vibration Wide operating temperature: It can be operated between -40° to +60°C. A more extreme temperature may destroy the components or resin

Don't expose it to salty water

Technical Performance

View of the Product



300 LEDs/roll

Applications

Cove light, ceiling light	Door courtesy lighting						
Architectural lights for canopy, corridor, window	Indoor accent lighting						
Lights for showcase, shop window	Furniture lighting						
Under or in cabinet lighting	Stair/walkway lights						
Automotive dash light, limo interior decoration	Path & contour marking						
Emergency exit path lighting	Exhibition, fair, events highlight						
ck or edge light of illumination box, panel, sinage							
Lighting for cinemas, theatres, museum, yachts, transit bus							

Warranty

3 years

150 LEDs/roll LIGHT POWER **VOLTAGE (V** CONTINUOUS LED BEAM REFERENCE LENGTH OUTPUT **CUTTING UNIT** CODE COLOR QTY/mtr W/mtr ANGLE (°) DC) CONNECTION (m) (Im/mtr) FLEX STRIP BestValue- II WW 5m/roll 150 LEDs 20370086 ww 30 7.2 450 10cm 120 12 5 5m 20370087 FLEX STRIP BestValue- II WDL 5m/roll 150 LEDs WDL 30 7.2 5m 540 10cm 120 12 5

IRIS 2002,S.A. C/San Agustin, 17 28014 Madrid SPAIN T. +34 91 429 42 99 F.+34 91 369 05 93 www.irisled.com



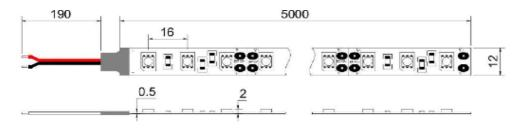
300 LEDs/roll

CODE	REFERENCE	COLOR	LED QTY/mtr	POWER W/mtr	LENGTH	LIGHT OUTPUT (Im/mtr)	CUTTING UNIT	BEAM ANGLE (°)	VOLTAGE (V DC)	CONTINUOUS CONNECTION (m)
20370080	FLEX STRIP BestValue- II WDL 5m/roll 300 LEDs	WDL	60	14.4	5m	1080	5cm	120	12	5
20370081	FLEX STRIP BestValue- II WW 5m/roll 300 LEDs	ww	60	14.4	5m	900	5cm	120	12	5

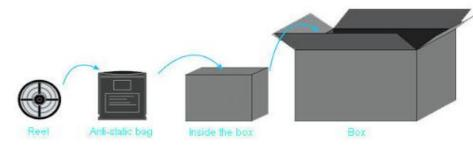
Dimensions

150 LEDs/roll 5000 190 33 00) 🖾 ٦ I 🛱 00 Ò Ö ۵ 10 2 0.5

300 LEDs/roll



Packaging



Standard packing

LED strips:1 reel/5m 20 bags to one inner box(26x22x25cm)

Accessories: 1 bag 4 inner boxes to one outer carton(52x45x28cm)

Free Accessories



1pc joined connector with wire

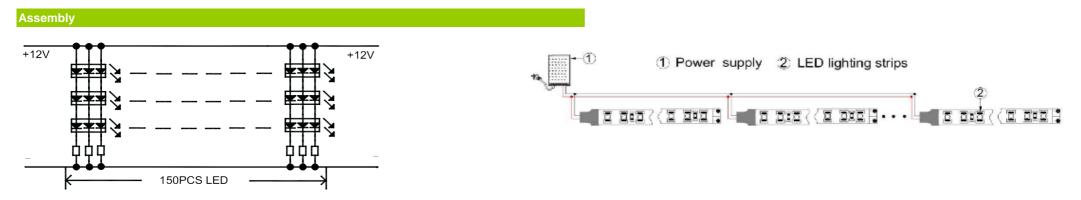


1pc joined connector

IRIS 2002,S.A. C/San Agustin, 17 28014 Madrid SPAIN T. +34 91 429 42 99 F.+34 91 369 05 93 www.irisled.com



IRIS 2002.S.A.



1. Solder connection should only be performed on designated solder pads(marked +/-). During soldering, don't exceed the maximum soldering time of 10 seconds and the maximum soldering temperature of 260 Celsius degrees.

2. The smallest unit(25mm/1"-6 LEDs)can be removed by cutting with scissors between the designated solder pads.

3. The mounting of the strip is facilitated by means of the double-sided adhesive on the back-surface of the strip. Care must be taken to provide a clean and dry mounting surface, free of oils or silicone coatings as well as dirt particle. The mounting substrate must have sufficient structural integrity. Take care to completely remove the adhesive backing. Once the strip is appropriately positioned. Press on the strip with about 20N/cm2(refer to application techniques of 3M adhesive transfer tapes).

4. The minimum bending radius is 2cm. The strip may be bent over a smaller radius of the circuit board containing no electronic components and such bends should be made once and fixed in position to avoid cyclic fatigue.

- 5. Adequate and proper power supply should be applied to run IRIS flex strip
- 6. Power supply with voltage DC 15V is not allowed to use. User can calculate the power consumption according to the electrical data, thendecide what power supply should be applied.
- 7. 5 meters are recommended as the reasonable connection length of the flex strip If more length connected, the brightness will be quite lower.
- 8. Controller is necessary to dim or create an animation for fixed color and RGB version.

Safety Information

- 1. The strip itself and all its components may not be mechanically stressed.
- 2. Assembly must not damage or destroy conducting paths on the circuit board.
- 3. Electrical and safety standards. Only qualified personnel should be allowed to perform installations.
- 4. Correct electrical polarity needs to be observed. Wrong polarity may destroy the strip.
- 5. Parallel connection is highly recommended as safe electrical operation mode.
- 6. Serial connection is not recommended. Unbalanced voltage drop can cause hazardous overload and damage the strip.
- 7. Please ensure that the power supply is of adapters power to operate the total load. The adaptor power supply should be able to load 8A to run 5 meters.
- 8. When mounting on metallic or otherwise conductive surfaces, there needs to be an electrical isolation points between strip and the mounting surface.
- 9. Pay attention to standard ESD precautions when installing the strip.

10. Damaged by corrosion will not be honored as a materials defect claim. It is use's responsibility to provide suitable protection against corrosive agents T. +34 91 429 42 99 F.+34 91 369 05 93 such as moisture and condensation and other harmful elements.

11. After cutting along the line, if you want to connect the cutting sections or connect one section to power, the connectors will be necessary.